INFORMATION PAPER

IP 16/11

UNFIRED CLAY MASONRY

An introduction to low-impact building materials

Andy Sutton and Daniel Black, BRE Pete Walker, University of Bath

This Information Paper provides a broad view of the benefits and limitations of non-loadbearing unfired clay brick or block for those considering its use in construction projects.

Compared with many alternative products, unfired clay masonry is a low-impact building material, and has one of the longest histories of any building material. Its basic properties make it a relatively robust, fire-resistant material, with the benefits of thermal mass and the capacity to moderate internal humidity levels. Unless stabilised, unfired clay masonry is not resistant to prolonged water exposure and should normally be protected from rain.

This is one in a series of five Information Papers and parallel case studies on low-impact building materials. The others cover hemp lime, straw bale, cross-laminated timber and natural fibre insulation.

Unfired clay masonry construction can be used for both loadbearing and non-loadbearing walls. In the UK, traditional unfired clay block ('clay lump') buildings are commonplace in some areas of East Anglia. The modern use of unfired clay (green) bricks offers opportunities for much thinner clay block wall construction (approximately 105 mm) than traditional practice (150-300 mm). However, such thin walls of unfired clay are best suited to non-loadbearing partition walls within a weatherproof building envelope. Unfired clay blocks are traditionally bonded with clay- or lime-based mortar. Recent work has shown, however, that such traditional mortars are not necessarily suitable for thinner walls, and sodium silicate or lignosulfonate-stabilised clay-based mortars will provide higher bond strengths. The construction of unfired clay brick or block walling can be undertaken by bricklayers with little or no retraining (Figure 2).



Figure 1: Internal rendered partition walls using unfired clay block at Wales Institute for Sustainable Education (WISE), Centre for Alternative Technology (CAT), Machynlleth

There are many regional variations of unfired clay (earth) building throughout Great Britain and around the world that reflect available materials, climate and culture. Rammed earth is a technique in which solid walls are formed by compacting soil in layers within temporary formwork. Cob, a vernacular form of construction relatively common in southwest England, is formed from a mixture of clay, straw and aggregate built up in 'lifts' of 500 mm at a time. Unfired clay can also be utilised as an internal render and/or plaster finish, where it brings its hygroscopic benefits to the internal environment to moderate humidity. This in turn can help to reduce numbers of house-dust mites and associated allergies.

While it is theoretically possible to form your own blocks in the manner of traditional adobe construction, unfired clay bricks or blocks are more usually mass produced. The manufacturing process is largely the same as that for fired bricks, extracting appropriate clays from











the earth and forming the brick or block shape with moulds or, more commonly, by extrusion (Figure 3). Some mainstream brick manufacturers produce unfired clay (green) bricks, and it is their use of fired brick-extrusion machines that causes the typical oversizing of unfired clay bricks: the firing process for standard bricks results in a slight shrinkage not present in unfired versions. Unfired clay blocks can also be formed by pressing (compaction). The moisture content for raw material going into this machine is much less than for extruded blocks and is typically kept at around 10–13%.

Once moulded, unfired bricks are left to dry in controlled conditions, rather than fired, which significantly reduces the overall embodied energy of the resultant brick. When delivered to site, unfired clay is not as resistant to damage as fired clay, hence care should be taken with site storage, most importantly ensuring bricks are kept dry, including protection from rising moisture from the ground or very high humidity levels (Figure 4).

Prior to site work, unfired clay does require an awareness of its unique properties during the detailed design stage (Figure 5). Most notably, protection from high humidity and prolonged wetness must be considered. Usually, unfired clay should be used protected from excess moisture and sited above the damp-proof course/ damp-proof membrane level. If protected from direct wetting, unfired clay materials can be used in internal wet areas such as bathrooms and kitchens, where their additional vapour permeability is of benefit. They can be used in exterior walls when protected from weathering (Figure 6). It is advisable to bed unfired clay bricks or blocks on plinths formed from a few courses of fired brick (or other similar water-resistant material) to avoid damage in case of accidental flooding. In other respects, unfired clay can be detailed comparably to aircrete blockwork.

Unfired clay masonry has a compressive strength similar to aircrete blockwork, around 2-3 N/mm², although this can vary more widely depending on the clay content and method of block manufacture; individual product details should be checked. Unfired clay blocks also provide sufficient strength for normal-duty fixings, such as plumbing, electrics and shelves. As with aircrete, it is possible to use oversized self-tapping screws without wall plugs, aiding installation times. It is advisable to use casing for any plumbing or electrics going through an unfired clay brick wall. The material is generally also workable on site to the same extent as aircrete, using mechanical hand tools or manual (brick) saws. Due to the relatively soft nature of unfired clay bricks, a simple skutch tool can be used to score the brick before breaking, to make a custom fit. Off-cuts from construction can be immersed in water on site, reverting to clay suitable for use in landscaping or (with additives) as clay mortar, thereby minimising waste considerably.

Unfired clay notably differs from aircrete in its stability. This is partly due to the weaker bonding capacity of both the clay in the bricks and the clay or lime mortars (over their cement equivalents). Consideration should be given by the designer and structural engineer to the head restraint of the wall, together with its overall slenderness. Typically, this issue can be resolved with thicker walls



Figure 2: Unfired clay bricks can easily be laid by bricklayers with little or no further training (Courtesy of Ecoterre)




Figure 3: Extrusion of clay bricks using conventional brickmaking machinery (Courtesy of University of Bath)



Figure 4: Careful storage of unfired clay bricks is important (Courtesy of University of Bath)

when using clay mortars, or by the use of specialist, preformulated sodium silicate mortars (sodium silicate, clay and sand). These can deliver bond strengths broadly comparable with traditional masonry construction and hence allow wall thicknesses of 100 mm, much thinner than traditional uses of earth building.

A wide variety of methods are used, both traditionally and in contemporary builds, to improve the performance of unfired clay (earth) building materials. The simplest is compaction (densification), which removes air voids and improves strength and durability. Traditionally, the

Box 1: Why specify unfired clay brick and block?

Advantages

- Familiar form of construction
- Hygroscopic environmental regulation
- · Low-carbon form of masonry
- · Low waste and ease of reuse/recycling
- Thermal mass
- Vapour-permeable wall construction

Limitations

- Careful detailing needed for exposed areas
- Low strength
- Natural soil units are prone to water deterioration
- Requires time and shelter during drying on site before finishes can be applied
- Specialist mortars can be required for thin walls
- Suitability of rendered external finishes limits application
- Use limited to above damp-proof course or equivalent level
- Very low U-values will require thicker walls than some competing materials

use of straw reduces shrinkage cracking, and the use of fibres can also reduce weight and improve both thermal resistance and fixing capacity. Since the early twentieth century, cement has commonly been used as a soil stabiliser in civil works as well as earth building, most notably in compressed earth blocks and rammed earth in Australia. Cement generally improves strength and dramatically improves water resilience, but at the cost of using a high-energy binder. Some earth builders feel that cement-stabilised clay should be regarded as 'poor concrete', rather than earth. Historically, lime has also been used, and is particularly successful in soils with a higher clay content.

On site, the use of unfired clay block is comparable with fired block construction; it is usually laid with a mortar to provide an even distribution of load from each brick to those beneath. Traditionally a clay or lime mortar was used. However, for thin (105 mm) green brick walls, clay mortars with stabilisers are likely to be required to provide sufficient bond strength. Cement-based mortars are generally not recommended as they have poor vapour permeability and, while they have high strength, they form a poor bond to clay blocks. Careful consideration is therefore needed on mortar type (and bond performance) depending on wall thickness; advice should be sought from brick manufacturers and specialist suppliers. Bricks should be lightly wetted on the surface to be mortared (whichever mortar is used) in order to prevent rapid dewatering of the mortar, although overwetting the bricks is to be avoided. Site working speeds should be the same as for fired bricks after an initial familiarisation period for bricklayers. Once laid, unfired clay and any finishes will require drying time to reach full strength and will have some shrinkage during this period. This drying need not preclude occupation in most instances, although it is best practice not to apply top-coat internal finishes until the mortar joints from the wall have largely dried out.

Unfired clay brick or block can be left exposed internally in appropriate environments, where the aesthetic impression is similar to standard brickwork (Figure 7). More commonly, it will be rendered and painted. In this case, vapour-permeable renders or plasters, such as lime or clay, should be used to allow the migration of moisture and prevent build-up within the unfired clay. Both lime and clay finishes retain the hygroscopic performance of the unfired clay and can moderate the humidity of the internal environment. Importantly, the vapour-permeable performance of the render must be matched by any paint or wall covering used; this must be highlighted in the building manual and building owners appropriately advised. Vapour-permeable paints, which include mineral paints, are now widely available and this should not overly restrict end users. Some of these paints, if exposed to a considerable transfer of moisture, such as from a leaking roof, may facilitate mould growth and surface blistering. However, treatment should focus on fixing the leak rather than constraining the transfer of vapour.

FURTHER READING AND SOURCES OF INFORMATION*

BRE and University of Bath. Low-impact materials: case studies. Unfired clay brick: the WISE building. Available at: www.bre.co.uk/page.jsp?id=2669.

Devon Earth Building Association (DEBA). Further reading list. Available at: www.devonearthbuilding.com/reading_list.htm. East Anglian Regional Telluric Houses Association (EARTHA). Downloads and technical papers. Wymondham, EARTHA, 2011. Available at: www.eartha.org.uk/downloads.html.

Jaquin P. How mud bricks work. Proceedings of the EWB-UK National Research Conference 2010 ('From small steps to giant leaps ... putting research into practice'), Cambridge, 19 February 2010. Available at: www.hedon.info/docs/EWB_HABITAT_Paul_ Jaquin How Mud Bricks Work.pdf.

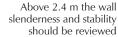
Jaquin P. Humidity regulation in earth buildings. London, Ramboll Technical Forum, 2009. Available at: www.historicrammedearth. co.uk/Humidity%20regualation%20in%20earth%20buildings.pdf. Minke G. Building with earth: design and technology of a sustainable architecture. Basel, Birkhäuser, 2006. Morton T. Earth masonry: design and construction guidelines.

EP 80. Bracknell, IHS BRE Press, 2008.

Trotman P. Earth, clay and chalk walls: inspection and repair methods. BRE GR 35. Bracknell, IHS BRE Press, 2006. Weismann A and Bryce K. Building with cob: a step-by-step guide. Totnes, Green Books, 2006.

Weismann A and Bryce K. Using natural finishes: lime and clay based plasters, renders and paints. Totnes, Green Books, 2008. Woolley T, Kimmins S, Harrison P and Harrison R. The green building handbook. London, E & FN Spon, 1997.

^{*} All URLs accessed October 2011. The publisher accepts no responsibility for the persistence or accuracy of URLs referred to in this publication, and does not guarantee that any content on such websites is, or will remain, accurate or appropriate.



Typically a lime or clay mortar would be used to complement the natural properties of the clay block, particularly vapour permeability (breathability), though a stabiliser may be specified on thinner walls (4–8% depending on the clay). Expert advice should be sought from a structural engineer to determine a mortar type and bond performance appropriate to the wall thickness, height and load.

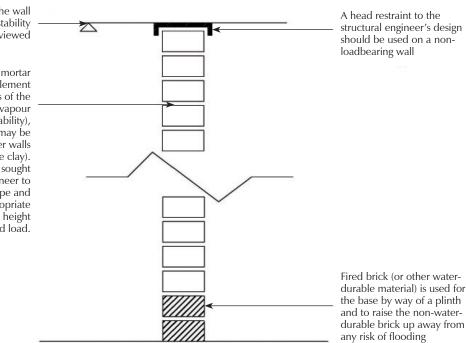


Figure 5: Section detailing of an example unfired masonry construction (similar to solid masonry construction)



Figure 6: Unfired clay block construction should be used in protected situations, including internal leaves of external walls – this wall is protected by wood fibre insulation and external lime render

(Courtesy of University of Bath)

Box 2: Typical properties of unfired clay brick

As a natural product, performance can vary slightly, but commercially supplied unfired clay block systems tend to achieve:

- dry density: 1700-2200 kg/m³
- compressive strength (depends on moisture content): $1\mathchar`-4\ N/mm^2$
- thermal conductivity (depends on density): 0.5–1.0 W/mK



Figure 7: Unfired clay brick walling at Neal's Yard, Dorset (Courtesy of Feilden Clegg Bradley Studios)



BRE Connect Online?

BRE Connect Online gives you access to the unrivalled expertise and insight of BRE – the UK's leading centre of excellence on the built environment. BRE Connect Online is an annual subscription service from IHS BRE Press giving online access to over 1600 BRE titles

What do I get?

ALL new and published BRE titles **650 books, reports and guides** – research, innovation, best practice and case studies, including:

- The Green Guide to Specification
- Designing Quality Buildings
- Complying with the Code for Sustainable Homes
- Roofs and Roofing
- Site Layout Planning for Daylight and Sunlight

250 Digests - authoritative state-of-the-art reviews

550 Information Papers – BRE research and how to apply it in practice

150 Good Building and Repair Guides – illustrated practical guides to good building and repair work **and much more...**

What's new in 2011?

More than 50 new titles, including:

- Airtightness in commercial and public buildings
- BREEAM In-Use
- Design of durable concrete structures
- Environmental impact of floor finishes
- Low-water-use fittings
- Performance of photovoltaics in non-domestic buildings
- Ventilation for healthy buildings

Call now on +44 (0) 1344 328038 to find out more

5



LOW-IMPACT BUILDING MATERIALS SERIES

- Hemp lime (IP 14/11)
- Straw bale (IP 15/11)
- Unfired clay masonry (IP 16/11)
- Cross-laminated timber (IP 17/11)
- Natural fibre insulation (IP 18/11)

This series of Information Papers provides a comprehensive yet accessible introduction to various low-impact building materials. The information has been sourced from extensive research by the University of Bath and the expertise of industry professionals with commercial experience of the materials' application. Detailed sections and construction sequences are provided where necessary alongside objective descriptions of the advantages, limitations and typical properties of the various materials. To complement these Information Papers, a series of five case studies has also been produced to capture the experience of those that have used the materials in high-profile projects.

The five titles in the series are available, individually or as a set (AP 289), from: brepress@ihs.com, +44 (0)1344 328038, www.brebookshop.com.

The case studies can be viewed online at www.bre.co.uk/page.jsp?id=2669.

Acknowledgements

The preparation and publication of this Information Paper was funded by BRE Trust.

The authors also wish to thank Adam Weismann (Clayworks) and Pat Borer (CAT) for their expert input in the production of this Information Paper.

bretrust

BRE is the UK's leading centre of expertise on the built environment, construction, energy use in buildings, fire prevention and control, and risk management. BRE is a part of the BRE Group, a world leading research, consultancy, training, testing and certification organisation, delivering sustainability and innovation across the built environment and beyond. The BRE Group is wholly owned by the BRE Trust, a registered charity aiming to advance knowledge, innovation and communication in all matters concerning the built environment for the benefit of all. All BRE Group profits are passed to the BRE Trust to promote its charitable objectives.

BRE is committed to providing impartial and authoritative information on all aspects of the built environment. We make every effort to ensure the accuracy and quality of information and guidance when it is published. However, we can take no responsibility for the subsequent use of this information, nor for any errors or omissions it may contain.

BRE, Garston, Watford WD25 9XX

Tel: 01923 664000, Email: enquiries@bre.co.uk, www.bre.co.uk

Information Papers summarise recent BRE research findings, and give advice on how to apply this information in practice. Digests, Information Papers, Good Building Guides and Good Repair Guides are available on subscription in hard copy and online through BRE Connect. For more details call 01344 328038.

BRE publications are available from www.brebookshop.com, or IHS BRE Press, Willoughby Road, Bracknell RG12 8FB Tel: 01344 328038; Fax: 01344 328005; Email: brepress@ihs.com Requests to copy any part of this publication should be made to: IHS BRE Press,

Garston, Watford WD25 9XX Tel: 01923 664761 Email: brepress@ihs.com www.brebookshop.com

IP 16/11

© BRE 2011 November 2011 ISBN 978-1-84806-227-6 ISBN 978-1-84806-224-5 (5-part set)